

PROJECT NAME:		
LOCATION:		
ITEM #:	Qty:	
MODEL #		,

# SR-03



### FEATURES OF PROGRAMMABLE CONTROLLER

- Maximizes washing efficiency and provides a clean environment
- Minimum required wash and rinse temperatures
- Built-in electric heater with powerful rinse pump
- Constant pressure and temperature
- Pumped liquid detergent and rinse agent
- Automatic pumped drain

### STANDARD FEATURES

- Raises incoming water 140°F → 180°F hot water sanitizing
- Variable time cycles (25~210 seconds)
- Maximum rack capacity of 55 racks per hour
- Automatic water fill, automatic start/stop
- Stainless steel non-clogging wash and rinse impeller
- Easy change hanging remote control panel
- 304L stainless steel for corrosion resistance
- Either straight-through or corner applications
- Easily removable, large capacity, one-piece strainer
- Solid state, integrated LED display controls with status indicators
- Low-noise and large output 1 HP washing pump
- Door coupled by stainless steel, spring counterbalanced handle. S.S. bearing guided for ease of operation and long life
- Unique design rotating high pressure rinse impellers, both upper and lower, rinse nozzles are easily removable and interchangeable for cleaning and inspection
- Factory installed vacuum breaker
- Door actuated start
- Service diagnostics

OPTIONS Included		QTY			
15A (1/2") water inlet hose / 5feet (1.5 m)	Pin Rack	2			
Drain outlet hose / 4 feet (1.2m)	Common Rack	1			
WTERTER	Specifications subjected to change without notice.				
C C US C C C C C C C C C C C C C C C C C	APPROVALS: ETL				

Printed Date: 2015/02 E-MAIL: DANKOR@shaw.ca

# Ecomiser SR-03

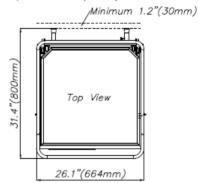
# Legend

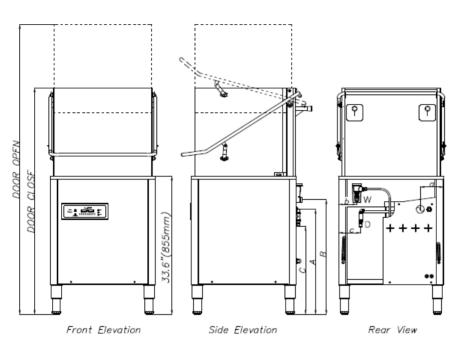
11-1-6-6	Door open	71.1"(1,805mm) 55.5"(1,410mm)				
Heigh†	Door close					
C1 4 - : -	Α	23.7" (603mm)				
Electric	а	8.2"(209mm)				
Water	В	26.9"(682mm)				
wurer	Ь	6.6"(169mm)				
Drain	C	25.2"(640mm)				
DIUIII	C	4.7"(120mm)				

O-Electrical supply connection SR-03 (208-230 VOLT / 220V/3Ph/17.7 amp) (Comes with 6ft(1.8m) cord for direct connection)

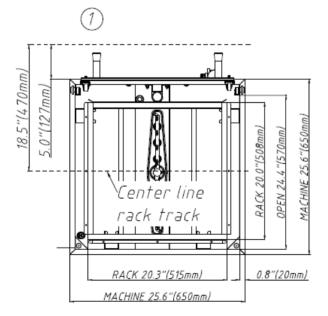
W—Hot water connection (10psi~40psi(0.7kg/cm2~2.8kg/cm2) (Optimum water pressure/ 15psi(1.0kg/cm2) (Spry water hardness 5 Grains) (Connect to ₹" male screw)

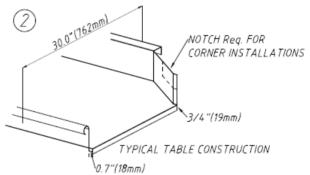
D -Drain hose connection (MAX HEIGHT 18"(457mm)

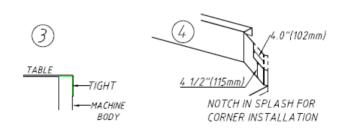




CORNER INSTALLATION / Refer to ①,②,③,④







Mod	del	Capacity (Rack/H)	Cycle (sec)	Weight (lbs.)	W	D	Н	Amp	Volts	Kw	Hz	РН	1 Cycle Water Consumption
SR-	03	55	65	225	26.1	31.4	55.5	17.7	220	6.8	60	3	0.8gal (3.0L)

Printed Date: 2015/02 E-MAIL: DANKOR@shaw.ca